

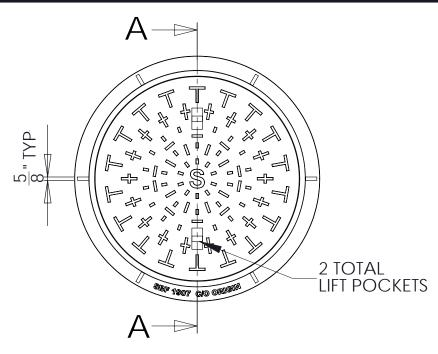
# South Bay Foundry

WWW.SOUTHBAYFOUNDRY.COM

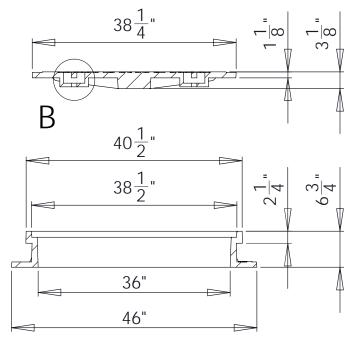
PHONE: (619) 956-2780 FAX: (619) 956-2788

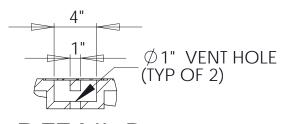
### **SBF 1907**

36" MANHOLE FRAME AND COVER S









**DETAIL B** 

SET WEIGHT	
FRAME	310 LB
COVER	290 LB
TOTAL	600 LB

## **SECTION A-A**

#### **GENERAL INFORMATION**

- \*MATERIALS CONFORM TO ASTM A48 CLASS 35B
  \*BEARING SURFACES MACHINED FOR CLOSE, QUIET FIT
  \*CASTINGS SHALL BE DIPPED IN BLACK BITUMINOUS PAINT
- \*FRAME AND COVER EXCEEDS H-20 WHEEL LOADING

### APPROVED

BY:

TITLE:

AGENCY:

DATE: