

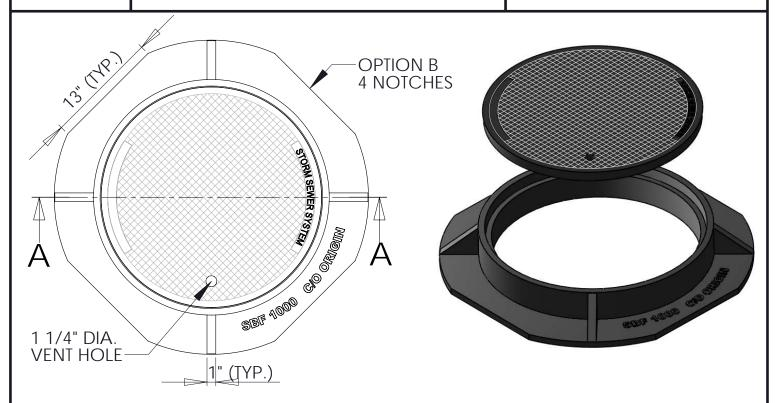
South Bay Foundry

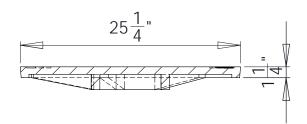
WWW.SOUTHBAYFOUNDRY.COM

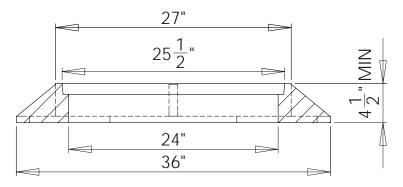
PHONE: (619) 956-2780 FAX: (619) 956-2788

SBF 1000

24" MANHOLE FRAME AND COVER STORM SEWER SYSTEM







SET WEIGHT		
FRAME	180	
COVER	147	
TOTAL	327	

SECTION A-A

GENERAL INFORMATION

- *MATERIAL: GREY CAST IRON ASTM A48 CLASS 30B *BEARING SURFACES MACHINED FOR CLOSE, QUIET FIT
- *FINISH: DIPPED IN BLACK BITUMINOUS PAINT
- *MEETS H-20 WHEEL LOAD

APF	PRO	VED
-----	-----	-----

BY:

TITLE:

AGENCY:

DATE: