

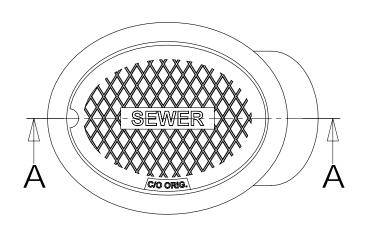
South Bay Foundry

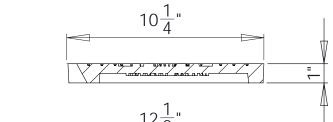
SBF 1248

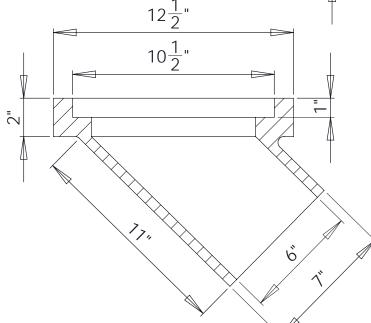
6" CLEANOUT **SEWER**

WWW.SOUTHBAYFOUNDRY.COM

PHONE: (619) 956-2780 FAX: (619) 956-2788







SET WEIGHT	
FRAME	55 LB
COVER	10 LB
TOTAL	65 I B

GENERAL INFORMATION

*MATERIALS CONFORM TO ASTM A48 CLASS 35B
*CASTINGS SHALL BE DIPPED IN BLACK BITUMINOUS PAINT
*FRAME AND COVER MEETS H-20 WHEEL LOADING

SECTION A-A

APPROVED

BY:

TITLE:

AGENCY:

DATE: